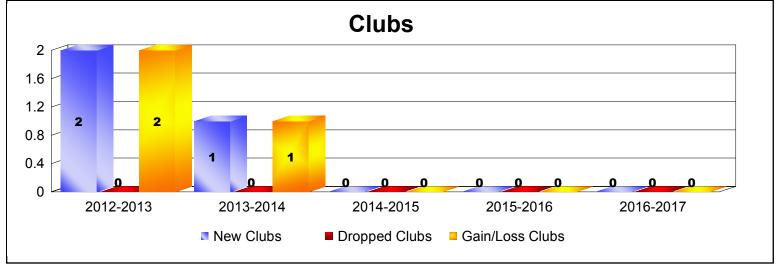
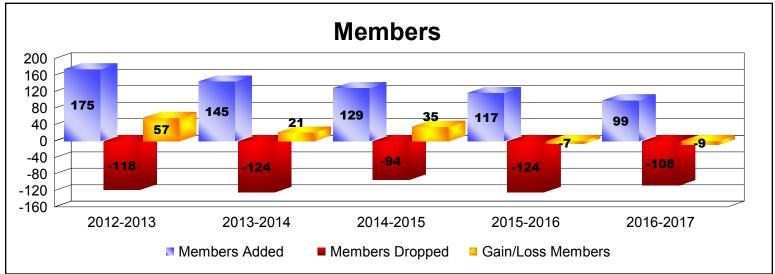
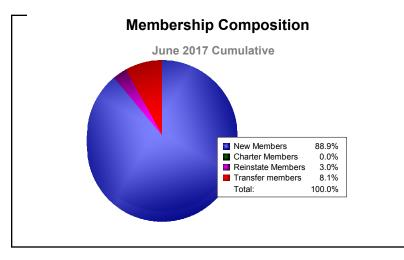
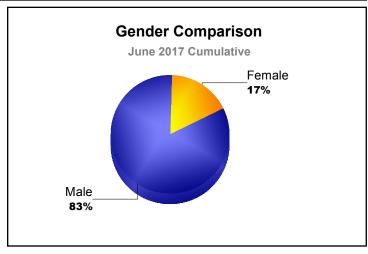
District 111RS As of June 2017 Cumulative

Year	New Clubs	Dropped Clubs	Gain/ Loss Clubs	New Members	Charter Members	Reinstate Members	Transfer Members	Total Member Added	Total Members Dropped	Gain/ Loss Members
2012-2013	2	0	2	110	55	1	9	175	-118	57
2013-2014	1	0	1	109	22	1	13	145	-124	21
2014-2015	0	0	0	119	0	3	7	129	-94	35
2015-2016	0	0	0	107	0	1	9	117	-124	-7
2016-2017	0	0	0	88	0	3	8	99	-108	-9
Average	1	0	1	107	15	2	9	133	-114	19









MBR0065 Page 1 of 1 7/21/2017 12:51:20PM